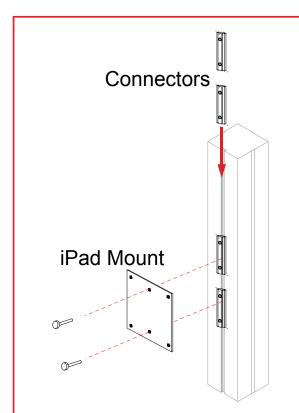
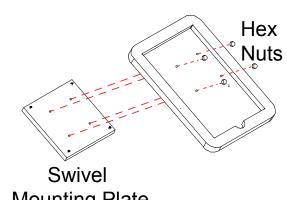
Swivel iPad Clamshell Attachment



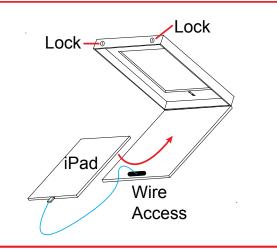


Slide connectors into groove of extrusion. Tighten setscrew to secure in place. Attach monitor mount to connectors with screws.



Mounting Plate

Bolt iPad clamshell to mounting plate with hex nuts.



Clam Shell rotates between portrait and landscape modes.



Side view




Landscape Mode



Portrait Mode

Optional Cover for Home Button



- 1) Remove foam lining from inside bottom of clam shell as shown.
- 2) Attach Home Button Shield with double-sided tape to inside of clam shell, keeping top of shield flush with clam shell opening as shown.

NOTE: This is a permanent fix and can't be easily removed.